


ABOUT US



SHOWN 415B | Eon Task Chair Black

Disclaimer: Cherryman reserves the right to modify this program, or correct any typographical errors at any time based upon the company's discretion.

TABLE OF CONTENTS

AMBER COLLECTION

	FINISHES	/	04
	RENDERED COMPONENTS	/	06
	DESK TYPICALS	/	10
	L-DESK TYPICALS	/	22
	U-DESK TYPICALS	/	28
	RECEPTION DESK TYPICALS	/	34
	TABLES	/	38
	COMPONENTS	/	44
	SPECIFICATIONS	/	52
SEA	TING COLLECTIONS		
	JEPPE	/	57
	EON	/	58
	OROBLANCO	/	60
WAR	RANTY	/	62
DES	IGN RESOURCE	/	63
TERI	MS & CONDITIONS	/	64
ENV	IRONMENTAL COMMITMENT	/	65
OUR	TEAM	/	66





























COLORS / MATERIALS / FINISHES

- / 01 PULL FINISH / SATIN NICKEL ALUMINUM
- / 02 WOOD GRAIN FINISH / PARK WALNUT LAMINATE
- / 03 AM-421N.WLNT U-DESK / PARK WALNUT LAMINATE
- / 04 AM-421N.MAHO U-DESK / SIENNA MAHOGANY LAMINATE
- / 05 WOOD GRAIN FINISH / SIENNA MAHOGANY LAMINATE
- / 06 PULL FINISH / BLACK ALUMINUM
- / 07 PULL FINISH / SATIN NICKEL ALUMINUM
- / 08 WOOD GRAIN FINISH / BLACK CHERRY LAMINATE
- / 09 AM-421N.BLKC U-DESK / BLACK CHERRY LAMINATE
- / 10 AM-421N.GREY U-DESK / VALLEY GREY LAMINATE
- / 11 WOOD GRAIN FINISH / VALLEY GREY LAMINATE
- / 12 PULL FINISH / SATIN NICKEL ALUMINUM



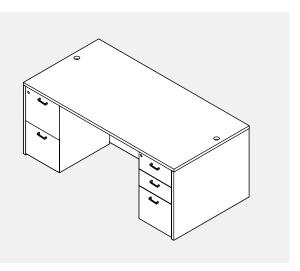
AMBER TYPICALS



SHOWN: AM-370N.WLNT Desk Rectangular Double Pedestal

DESK

Rectangular Double Pedestal





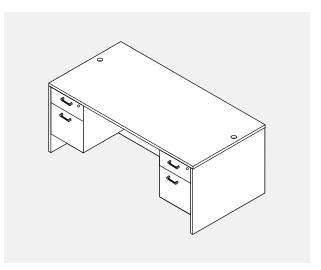




Product Code		D	W	Н	Weight lbs.	Cubic ft.	Cartons	List Price
AM-370N.MAHO	desk	30	60	29	112	3.89	1	^{\$} 1,528
AM-370N.BLKC	ped 2b1f	22	15½	28	86	7.63	1	
AM-370N.WLNT	ped 2f	22	15½	28	78	7.63	1	
AM-370N.GREY	200							
AM-301N.MAHO	desk	30	66	29	126	4.27	1	^{\$} 1,568
AM-301N.BLKC	ped 2b1f	22	15½	28	86	7.63	1	
AM-301N.WLNT	ped 2f	22	15½	28	78	7.63	1	
AM-301N.GREY	28.19							
AM-415N.MAHO	desk	30	71	29	130	4.41	1	^{\$} 1,688
AM-415N.BLKC	ped 2b1f	22	15½	28	86	7.63	1	
AM-415N.WLNT	ped 2f	22	15½	28	78	7.63	1	
AM-415N.GREY								
AM-302N.MAHO	desk	36	71	29	150	5.34	1	^{\$} 1,688
AM-302N.BLKC	ped 2b1f	22	15½	28	86	7.63	1	
AM-302N.WLNT	ped 2f	22	15½	28	78	7.63	1	
AM-302N.GREY								

DESK

Rectangular Double Pedestal Suspended





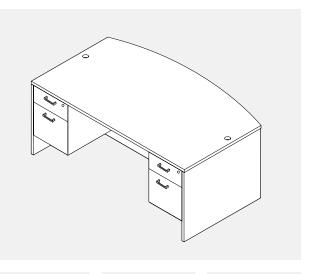





Product Code			D	W	Н	Weight lbs.	Cubic ft.	Cartons	List Price
AM-371N.MAHO		desk	30	60	29	112	3.89	1	\$1,272
AM-371N.BLKC		ped 1b1f	22	15½	20	62	5.82	1	
AM-371N.WLNT	Mr. Ve	ped 1b1f	22	15½	20	62	5.82	1	
AM-371N.GREY	15.85								
AM-303N.MAHO		desk	30	66	29	126	4.27	1	\$1,312
AM-303N.BLKC		ped 1b1f	22	15½	20	62	5.82	1	
AM-303N.WLNT	Mary Ne	ped 1b1f	22	15½	20	62	5.82	1	
AM-303N.GREY	15 条件								
AM-416N.MAHO		desk	30	71	29	130	4.41	1	\$1,432
AM-416N.BLKC		ped 1b1f	22	15½	20	62	5.82	1	
AM-416N.WLNT	Market Ne	ped 1b1f	22	15½	20	62	5.82	1	
AM-416N.GREY	17 31 15								
AM-304N.MAHO		desk	36	71	29	150	5.34	1	\$1,432
AM-304N.BLKC		ped 1b1f	22	15½	20	62	5.82	1	
AM-304N.WLNT	Mill Ve	ped 1b1f	22	15½	20	62	5.82	1	
AM-304N.GREY	102011								

DESK

Bowfront Double Pedestal Suspended







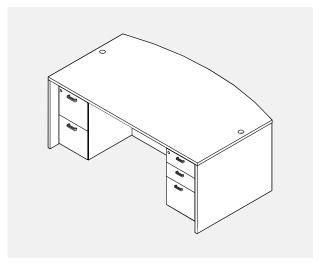




Product Code		D	W	Н	Weight lbs.	Cubic ft.	Cartons	List Price
AM-306N.MAHO AM-306N.BLKC AM-306N.WLNT AM-306N.GREY	desk ped 1b1f ped 1b1f	35½/41 22 22	71 15½ 15½	29 20 20	180 62 62	6.14 5.82 5.82	1	\$1,488

DESK

Bowfront Double Pedestal









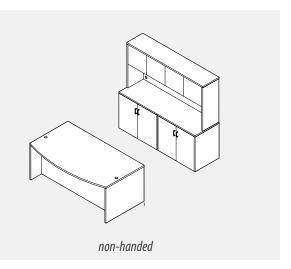





Product Code	D	W	Н	Weight lbs.	Cubic ft.	Cartons	List Price	
AM-305N.MAHO	desk	35½/41	71	29	180	6.14	1	\$1,744
AM-305N.BLKC	ped 2b1f	22	15½	28	86	7.63	1	
AM-305N.WLNT	ped 2f	22	15½	28	78	7.63	1	
AM-305N.GREY								

DESK

Credenza with Hutch Configuration





















Product Code			D	W	Н	Weight lbs.	Cubic ft.	Cartons	List Price
AM-383N.MAHO		desk	35½/41	71	29	180	6.14	1	\$3,624
AM-383N.BLKC		ped 2b1f	22	15½	28	86	7.63	1	
AM-383N.WLNT	M. K.	ped 2b1f	22	15½	28	86	7.63	1	
AM-383N.GREY	1000	cabinet 2d	23	35½	29	148	16.83	1	
*flat edge		cabinet 2d	23	35½	29	148	16.83	1	
		hutch shell	15	71	36	123	5.30	1	
		doors	3/4	691/4	15	22	1.24	1	
		top	22½	71	1	46	1.00	1	

AM-390N.MAHO AM-390N.BLKC AM-390N.WLNT AM-390N.GREY

with doors aluminum frame glass

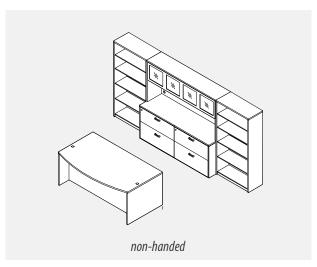
15 21

1.24

\$3,880

13

DESKBowfront Office Configuration























Product Code		D	W	Н	Weight lbs.	Cubic ft.	Cartons	List Price
AM-406N.MAHO	desk	35½/41	71	29	180	6.14	1	\$5,896
AM-406N.BLKC	ped 2b1f	22	15½	28	86	7.63	1	
AM-406N.WLNT	ped 2f	22	15½	28	78	7.63	1	
AM-406N.GREY	top	221/2	71	1	46	1.00	1	
	cabinet 2f	23	351/2	29	148	16.83	1	
	cabinet 2f	23	351/2	29	148	16.83	1	
	bookcase	15	351/2	65	172	5.79	1	
	bookcase	15	351/2	65	172	5.79	1	
	hutch shell	15	71	36	123	5.30		
doors aluminum	frame glass	3/4	691/4	15	21	1.24		

ACCESSORY

Tackboard Product Code D W H Weight lbs. Cubic ft. Cartons List Price

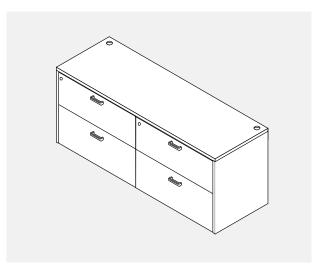
A201.LIGHT 1½ 68 18 10 1.05 1 \$200

ACCESSORY

Center Drawer	Product Code	D	W	Н	Weight lbs.	Cubic ft.	Cartons	List Price	
	A830.MAH0	14	20	2	9	0.59	1	\$72	
	A830.BLKC								
	A830.WLNT								
	A830.GREY								

CREDENZA

Cabinets 2 File / 2 File









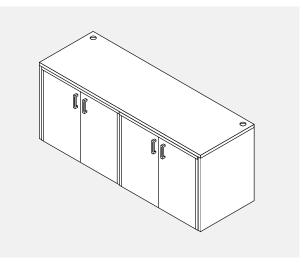




D Weight lbs. Cubic ft. Cartons List Price Product Code AM-377N.MAHO 221/2 71 \$2,120 1.00 AM-377N.BLKC cabinet 2f 148 16.83 AM-377N.WLNT cabinet 2f 221/2 351/2 29 148 16.83 AM-377N.GREY

CREDENZA

Cabinets 2 Door / 2 Door









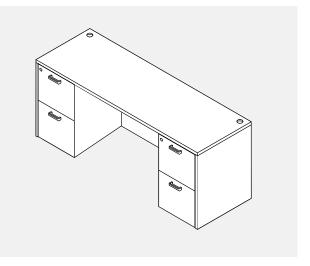



Product Code		D	W	Н	Weight lbs.	Cubic ft.	Cartons	List Price
AM-394N.MAHO	top	22½	71	1	46	1.00	1	\$1,192
AM-394N.BLKC	cabinet 2d	22½	35½	29	148	16.83	1	
AM-394N.WLNT AM-394N.GREY	cabinet 2d	22½	35½	29	148	16.83	ı	

18

AMBER DESK TYPICALS

CREDENZA Kneespace







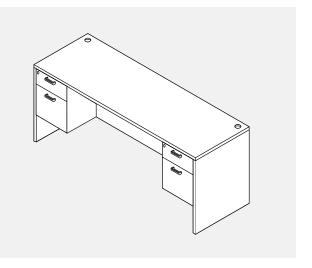





Product Code		D	W	Н	Weight lbs.	Cubic ft.	Cartons	List Price
AM-307N.MAHO	credenza	24	66	29	115	3.96	1	\$1,416
AM-307N.BLKC	ped 2f	22	151/2	28	78	7.63	1	
AM-307N.WLNT	ped 2f	22	15½	28	78	7.63	1	
AM-307N.GREY								
AM-308N.MAHO	credenza	24	71	29	122	4.29	1	\$1,444
AM-308N.BLKC	ped 2f	22	15½	28	78	7.63	1	
AM-308N.WLNT	ped 2f	22	15½	28	78	7.63	1	
AM-308N.GREY								

CREDENZA

Kneespace Pedestals Suspended











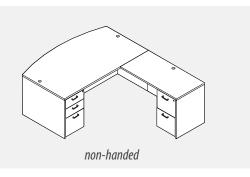
Product Code			D	W	Н	Weight lbs.	Cubic ft.	Cartons	List Price
AM-309N.MAHO		credenza	24	66	29	115	3.96	1	\$1,224
AM-309N.BLKC		ped 1b1f	22	15½	20	78	5.82	1	
AM-309N.WLNT		ped 1b1f	22	15½	20	78	5.82	1	
AM-309N.GREY	1000								
AM-310N.MAHO		credenza	24	71	29	122	4.29	1	\$1,252
AM-310N.BLKC		ped 1b1f	22	15½	20	78	5.82	1	
AM-310N.WLNT		ped 1b1f	22	15½	20	78	5.82	1	
AM-310N.GREY	108 311								

AMBER TYPICALS



SHOWN: AM-312N.WLNT L-Desk Rectangular

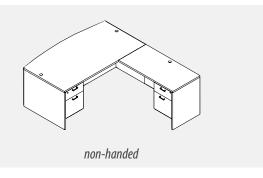
L-DESK Bowfront



Product Code		D	W	Н	Weight lbs.	Cubic ft.	Cartons	List Price
AM-321N.MAHO AM-321N.BLKC AM-321N.WLNT AM-321N.GREY	desk ped 2b1f return ped 2f	35½/41 22 24 22	71 15½ 42 15½	29 28 29 28	180 86 82 78	6.14 7.63 2.90 7.63	1 1 1	\$2,056
AM-322N.MAHO AM-322N.BLKC AM-322N.WLNT AM-322N.GREY	desk ped 2b1f return ped 2f	35½/41 22 24 22	71 15½ 48 15½	29 28 29 28	180 86 104 78	6.14 7.63 3.22 7.63	1 1 1	\$2,104

L-DESK Sowfront Pedesta





Product Code		D	W	Н	Weight lbs.	Cubic ft.	Cartons	List Price
AM-323N.MAHO AM-323N.BLKC AM-323N.WLNT AM-323N.GREY	desk ped 1b1f return ped 1b1f	35½/41 22 24 22	71 15½ 42 15½	29 20 29 20	180 62 82 62	6.14 5.82 2.90 5.82	1 1 1	\$1,800
AM-324N.MAHO AM-324N.BLKC AM-324N.WLNT AM-324N.GREY	desk ped 1b1f return ped 1b1f	35½/41 22 24 22	71 15½ 48 15½	29 20 29 20	180 62 104 62	6.14 5.82 3.22 5.82	1 1 1	\$1,848

Product Code

AM-312N.MAHO

AM-312N.BLKC

AM-312N.WLNT

AM-312N.GREY

AM-313N.MAHO

AM-313N.BLKC

AM-313N.WLNT

AM-313N.GREY

AM-417N.MAHO

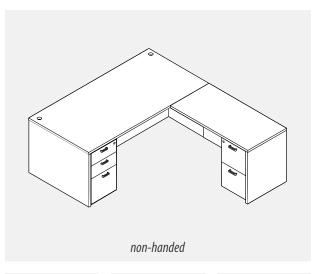
AM-417N.BLKC

AM-417N.WLNT

AM-417N.GREY

22

L-DESK Rectangular





D

30

22

24

30

22

24

22

30

22

24

22

ped 2b1f

return

ped 2f

desk

ped 2b1f

return

ped 2f

desk

ped 2b1f

return

ped 2f

W

66

151/2

42

151/2

66

151/2

48

15½

71

151/2

42

151/2

29

28

29

28

29

28

29

28

29

28

29

28

86

82

78

86

78

86

82

78

2.90

7.63

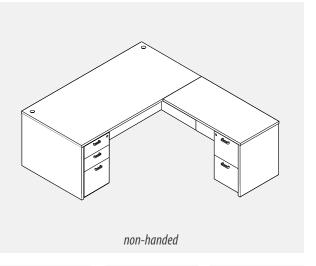






Weight lbs. Cubic ft. Cartons List Price 126 4.27 \$1,880 7.63 2.90 7.63 126 \$1,928 4.27 7.63 104 3.22 7.63 1 130 \$2,000 4.41 7.63













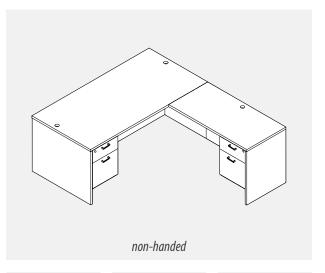


Product Code		D	W	Н	Weight lbs.	Cubic ft.	Cartons	List Price
AM-418N.MAHO	desk	30	71	29	130	4.41	1	\$2,048
AM-418N.BLKC	ped 2b1f	22	15½	28	86	7.63	1	
AM-418N.WLNT	return	24	48	29	104	3.22	1	
AM-418N.GREY	ped 2f	22	15½	28	78	7.63	1	
AM-314N.MAHO	desk	36	71	29	150	5.34	1	\$2,000
AM-314N.BLKC	ped 2b1f	22	15½	28	86	7.63	1	
AM-314N.WLNT	return	24	42	29	104	3.22	1	
AM-314N.GREY	ped 2f	22	15½	28	78	7.63	1	
AM-315N.MAHO	desk	36	71	29	150	5.34	1	\$2,048
AM-315N.BLKC	ped 2b1f	22	15½	28	86	7.63	1	
AM-315N.WLNT	return	24	48	29	82	2.90	1	
AM-315N.GREY	ped 2f	22	15½	28	78	7.63	1	

24

L-DESK

Rectangular Pedestals Suspended









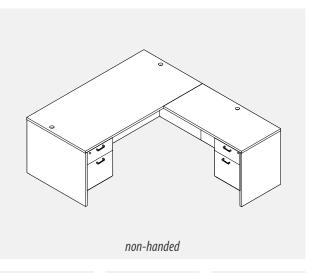





Product Code			D	W	Н	Weight lbs.	Cubic ft.	Cartons	List Price
AM-316N.MAHO		desk	30	60	29	112	3.89	1	\$1,552
AM-316N.BLKC		ped 1b1f	22	15½	20	62	5.82	1	
AM-316N.WLNT	MILLYS	return	20	42	29	82	2.90	1	
AM-316N.GREY	15.314	ped 1b1f	18	15½	20	62	5.82	1	
AM-317N.MAHO		desk	30	66	29	126	5.34	1	\$1,624
AM-317N.BLKC		ped 1b1f	22	15½	20	62	5.82	1	-
AM-317N.WLNT	MILLE	return	24	42	29	82	2.90	1	
AM-317N.GREY	10000	ped 1b1f	22	15½	20	62	5.82	1	
AM-318N.MAHO		desk	30	66	29	126	5.34	1	\$1,672
AM-318N.BLKC		ped 1b1f	22	15½	20	62	5.82	1	
AM-318N.WLNT	MILLINE.	return	24	48	29	104	3.22	1	
AM-318N.GREY	10 30 10	ped 1b1f	22	15½	20	62	5.82	1	
AM-419N.MAHO		desk	30	71	29	130	4.41	1	\$1,744
AM-419N.BLKC		ped 1b1f	22	15½	20	62	5.82	1	
AM-419N.WLNT	MILLINE.	return	24	42	29	82	2.90	1	
AM-419N.GREY	17 33 16	ned 1h1f	22	15½	20	62	5.82	1	

L-DESK

Rectangular Pedestals Suspended (Continuation)













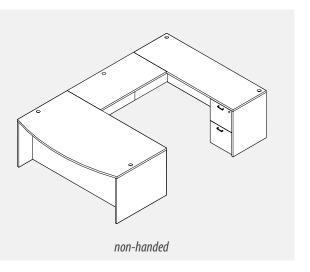
Product Code			D	W	Н	Weight lbs.	Cubic ft.	Cartons	List Price
AM-420N.MAHO		desk	30	71	29	130	4.41	1	\$1,792
AM-420N.BLKC		ped 1b1f	22	15½	20	62	5.82	1	
AM-420N.WLNT	W. XE	return	24	48	29	104	3.22	1	
AM-420N.GREY	15. 图书	ped 1b1f	22	15½	20	62	5.82	1	
AM-319N.MAHO		desk	36	71	29	150	5.34	1	\$1,744
AM-319N.BLKC		ped 1b1f	22	15½	20	62	5.82	1	
AM-319N.WLNT	MILIE	return	24	42	29	82	2.90	1	
AM-319N.GREY	15.28%	ped 1b1f	22	15½	20	62	5.82	1	
AM-320N.MAHO		desk	36	71	29	150	5.34	1	\$1,792
AM-320N.BLKC		ped 1b1f	22	15½	20	62	5.82	1	
AM-320N.WLNT	MILLIE	return	24	48	29	104	3.22	1	
AM-320N.GREY	0.8%	ped 1b1f	22	15½	20	62	5.82	1	

AMBER TYPICALS



SHOWN: AM-421N.WLNT U-Desk Rectangular Pedestals

U-DESKBowfront Pedestals











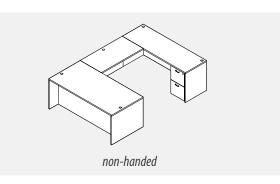


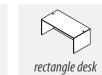


Product Code		D	W	Н	Weight lbs.	Cubic ft.	Cartons	List Price
AM-354N.MAHO AM-354N.BLKC AM-354N.WLNT AM-354N.GREY	desk ped 2b1f bridge credenza ped 2f	35½/41 22 24 24 22	71 15½ 42 71 15½	29 28 29 29 28	180 86 67 122 78	6.14 7.63 2.08 4.29 7.63	1 1 1 1	\$2,416
AM-355N.MAHO AM-355N.BLKC AM-355N.WLNT AM-355N.GREY	desk ped 2b1f bridge credenza ped 2f	35½/41 22 24 24 22	71 15½ 48 71 15½	29 28 29 29 28	180 86 75 122 78	6.14 7.63 2.35 4.29 7.63	1 1 1 1	\$2,452

U-DESK

Rectangular Pedestals









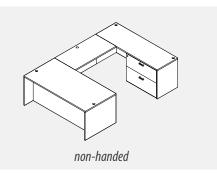




Product Code		D	W	Н	Weight lbs.	Cubic ft.	Cartons	List Price
AM-421N.MAHO	desk	30	71	29	130	4.41	1	\$2,360
AM-421N.BLKC	ped 2b1	f 22	15½	28	86	7.63	1	
AM-421N.WLNT	bridge	24	42	29	67	2.08	1	
AM-421N.GREY	credenzo	g 24	71	29	122	4.29	1	
	ped 2f	22	15½	28	78	7.63	1	
AM-349N.MAHO	desk	36	71	29	150	5.34	1	\$2,360
AM-349N.BLKC	ped 2b1	f 22	15½	28	86	7.63	1	
AM-349N.WLNT	bridge	24	42	29	67	2.08	1	
AM-349N.GREY	credenzo	g 24	71	29	122	4.29	1	
	ped 2f	22	15½	28	78	7.63	1	
AM-422N.MAHO	desk	30	71	29	130	4.41	1	\$2,396
AM-422N.BLKC	ped 2b1	f 22	15½	28	86	7.63	1	
AM-422N.WLNT	bridge	24	48	29	75	2.35	1	
AM-422N.GREY	credenzo	g 24	71	29	122	4.29	1	
	ped 2f	22	15½	28	78	7.63	1	
AM-350N.MAHO	desk	36	71	29	150	5.34	1	\$2,396
AM-350N.BLKC	ped 2b1	f 22	151/2	28	86	7.63	1	
AM-350N.WLNT	bridge	24	48	29	75	2.35	1	
AM-350N.GREY	credenze	g 24	71	29	122	4.29	1	
	ped 2f	22	15½	28	78	7.63	1	

U-DESK

Rectangular Pedestals + Lateral File









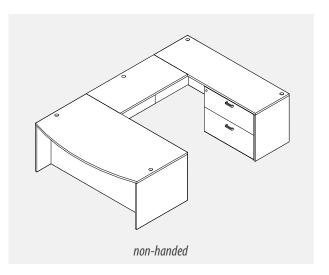




Product Code		D	W	Н	Weight lbs.	Cubic ft.	Cartons	List Price
AM-423N.MAHO	desk	30	71	29	130	4.41	1	\$2.808
AM-423N.BLKC	ped 2b1f	22	15½	28	86	7.63	1	
AM-423N.WLNT	bridge	24	42	29	67	2.08	1	
AM-423N.GREY	credenza	24	71	29	122	4.29	1	
	cabinet 2f	23	351/2	28	148	16.83	1	
AM-351N.MAHO	desk	36	71	29	150	5.34	1	\$2.808
AM-351N.BLKC	ped 2b1f	22	15½	28	86	7.63	1	
AM-351N.WLNT	bridge	24	42	29	67	2.08	1	
AM-351N.GREY	credenza	24	71	29	122	4.29	1	
	cabinet 2f	23	351/2	28	148	16.83	1	
AM-424N.MAHO	desk	30	71	29	130	4.41	1	\$2,844
AM-424N.BLKC	ped 2b1f	22	15½	28	86	7.63	1	
AM-424N.WLNT	bridge	24	48	29	75	2.35	1	
AM-424N.GREY	credenza	24	71	29	122	4.29	1	
	cabinet 2f	23	351/2	28	148	16.83	1	
AM-352N.MAHO	desk	36	71	29	150	5.34	1	\$2,844
AM-352N.BLKC	ped 2b1f	22	15½	28	86	7.63	1	
AM-352N.WLNT	bridge	24	48	29	75	2.35	1	
AM-352N.GREY	credenza	24	71	29	122	4.29	1	
	cabinet 2f	23	351/2	28	148	16.83	1	

U-DESK

Bowfront Pedestals + Cabinet 2 File







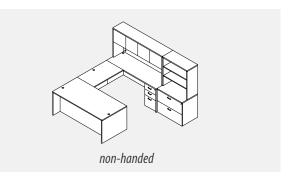






Product Code			D	W	Н	Weight lbs.	Cubic ft.	Cartons	List Price
AM-356N.MAHO		desk	35½/41	71	29	180	6.14	1	\$2,864
AM-356N.BLKC		ped 2b1f	22	15½	28	86	7.63	1	
AM-356N.WLNT		bridge	24	42	29	67	2.08	1	
AM-356N.GREY	10.20	credenza	24	71	29	122	4.29	1	
		cabinet 2f	23	351/2	28	148	16.83	1	
AM-357N.MAHO		desk	35½/41	71	29	180	6.14	1	\$2,900
AM-357N.BLKC		ped 2b1f	22	15½	28	86	7.63	1	
AM-357N.WLNT	Min We	bridge	24	48	29	75	2.35	1	
AM-357N.GREY	17 314	credenza	24	71	29	122	4.29	1	
		cahinet 2f	23	351/2	28	148	16.83	1	

U-DESKConfiguration













rect. desk









Product Code			D	W	Н	Weight lbs.	Cubic ft.	Cartons	List Price
AM-426N.MAH0		desk	30	71	29	130	4.41	1	\$4,316
AM-426N.BLKC		ped 2b1f	22	15½	28	86	7.63	1	
AM-426N.WLNT	MILITE	bridge	24	48	29	75	2.35	1	
AM-426N.GREY	10.24	credenza	24	71	29	139	5.34	1	
		ped 2f	22	15½	28	78	7.63	1	
		hutch shell	15	71	36	123	5.30	1	
		doors	3/4	691/4	15	22	1.24	1	
		cabinet 2f	23	35½	29	148	16.83	1	
		hutch	14	35½	36	95	3.39	1	
AM-405N.MAHO		desk	36	71	29	150	5.34	1	\$4,316
AM-405N.BLKC		ped 2b1f	22	15½	28	86	7.63	1	
AM-405N.WLNT	Mill No	bridge	24	48	29	75	2.35	1	
AM-405N.GREY	15 图图	credenza	24	71	29	139	5.34	1	
		ped 2f	22	15½	28	78	7.63	1	
		hutch shell	15	71	36	123	5.30	1	
		doors	3/4	691/4	15	22	1.24	1	
		cabinet 2f	23	35½	29	148	16.83	1	
		hutch	14	35½	36	95	3.39	1	

AMBER TYPICALS



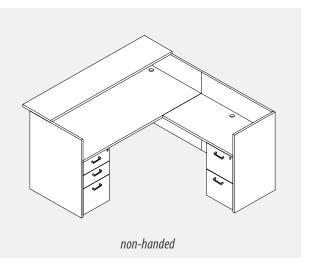
SHOWN: AM-404N.GREY

Dual Station Reception w/Glass Transaction Top

SHOWN: Qty 2 AM-394N.GREY

Credenza Storage Cabinet

L-DESKReception with Transaction Top









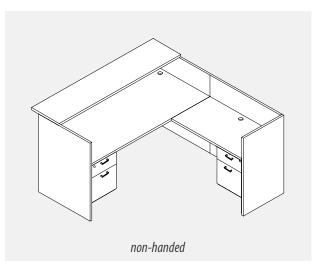




Product Code		D	W	Н	Weight lbs.	Cubic ft.	Cartons	List Price
AM-399N.MAHO AM-399N.BLKC AM-399N.WLNT AM-399N.GREY	desk return ped 2b1f ped 2f top	36 24 22 22 15	71 42 15½ 15½ 71	42 42 28 28 ½	210 103 86 78 75	6.94 3.30 7.63 7.63 2.25	1 1 1 1	\$2,272
AM-400N.MAHO AM-400N.BLKC AM-400N.WLNT AM-400N.GREY		15	71	1/	210	6.04	1	\$2,672
includes Glass Transaction Top		15	71	1/2	210	6.94	1	

L-DESK

Reception with Transaction Top Pedestals Suspended





34





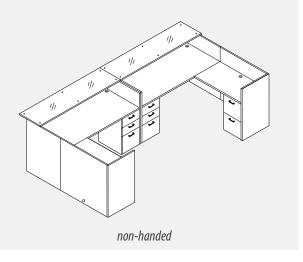




Product Code		D	W	Н	Weight lbs.	Cubic ft.	Cartons	List Price
AM-401N.MAHO	desk	36	71	42	210	6.94	1	\$2,016
AM-401N.BLKC	return	24	42	42	103	3.30	1	
AM-401N.WLNT	ped 1b1f	22	15½	20	62	5.82	1	
AM-401N.GREY	ped 1b1f	22	15½	20	62	5.82	1	
	top	15	71	1/2	75	2.25	1	
AM-402N.MAHO								\$2,416
AM-402N.BLKC								
AM-402N.WLNT	W-							
AM-402N.GREY								
includes Glass Transaction To	р	15	71	1/2	210	6.94	1	

DUAL STATION

Reception with Glass Transaction Top







15

71





6.94



Product Code		D	W	Н	Weight lbs.	Cubic ft.	Cartons	List Price
AM-403N.MAHO	desk	36	71	42	210	6.94	1	\$4,544
AM-403N.BLKC	desk	36	71	42	210	6.94	1	
AM-403N.WLNT	return	24	42	42	206	3.30	1	
AM-403N.GREY	return	24	42	42	206	3.30	1	
	ped 2b1f	22	15½	28	86	7.63	1	
	ped 2b1f	22	15½	28	86	7.63	1	
	ped 2f	22	15½	28	78	7.63	1	
	ped 2f	22	15½	28	78	7.63	1	
	top	15	71	1/2	75	2.25	1	
	top	15	71	1/2	75	2.25	1	
AM-404N.MAHO	I							\$5,344
AM-404N.BLKC								
AM-404N.WLNT								
AM-404N.GREY								
includes Glass Transaction Top		15	71	1/2	210	6.94	1	

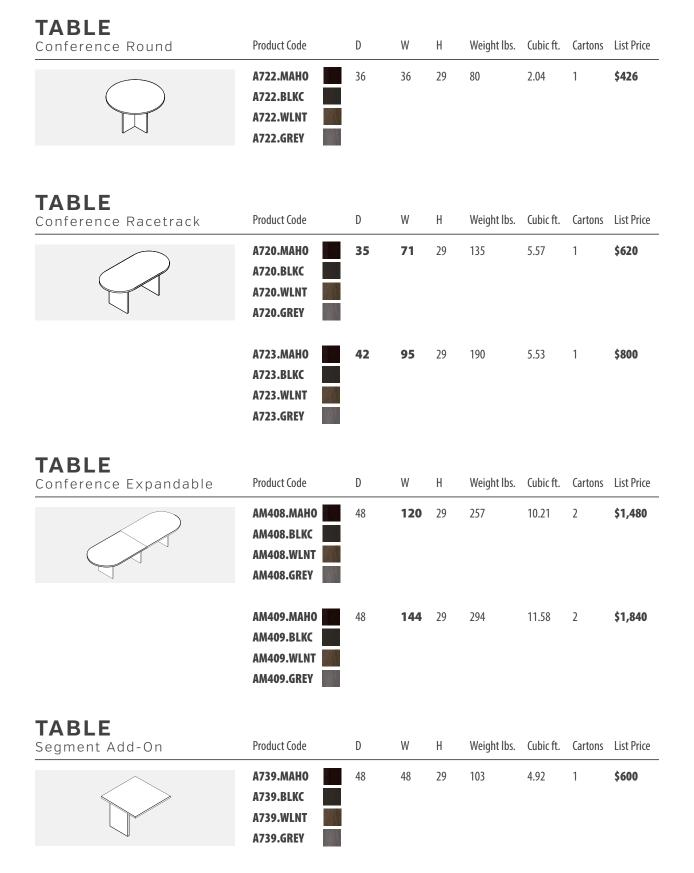
35

includes Glass Transaction Top

AMBER TYPICALS



SHOWN: AM-720N.WLNT Conference Table Racetrack



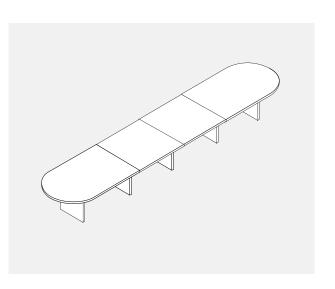
TABLE

Conference Expandable





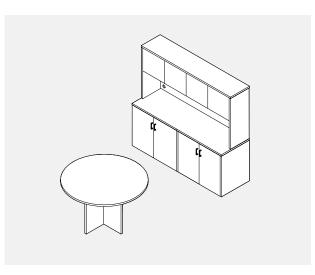




Product Code		D	W	Н	Weight lbs.	Cubic ft.	Cartons	List Price
AM-410N.MAHO AM-410N.BLKC AM-410N.WLNT AM-410N.GREY	120" table 48" segment	48	168	29	360	15.13	3	\$2,080
AM-411N.MAHO AM-411N.BLKC AM-411N.WLNT AM-411N.GREY	144" table 48" segment	48	192	29	397	16.50	3	\$2,440
AM-412N.MAHO AM-412N.BLKC AM-412N.WLNT AM-412N.GREY	120" table 48" segment 48" segment	48	216	29	463	20.05	4	\$2,680
AM-413N.MAHO AM-413N.BLKC AM-413N.WLNT AM-413N.GREY	144" table 48" segment 48" segment	48	240	29	500	21.42	4	\$3,040

TABLE

Meeting Configuration















Product Code		D	W	Н	Weight lbs.	Cubic ft.	Cartons	List Price	
AM-378N.MAHO	top cabinet 2d	22½	71 35½	1 29	46 148	1.00 16.83	1	\$2,242	
AM-378N.WLNT	cabinet 2d	221/2	35½	29	148	16.83	1		
AM-378N.GREY	table hutch shell	36 15	36 71	29 36	80 123	2.045.30	1 1		
	doors	3/4	69 1/4	15	22	1.24	1		
AM-391N.MAHO								\$2,498	
AM-391N.WLNT									
with doors aluminum frame glass		3/4	691/4	15	21	1.24	1		



Components AMBER

Our office furniture suite provides exceptional versatility, adaptable conference tables, and a wide range of storage solutions to suit any workspace.

Each component is designed to seamlessly integrate, offering both functionality and aesthetic appeal for diverse office environments.

AM-404N.GREY | 2 L-Desk Reception with Glass Transaction Top 415W | Eon Series Task Chair Grey AM-394N.GREY | 2 Credenza 2D/2D

DESK Product Code W H Weight lbs. Cubic ft. Cartons List Price Rectangle Shell A121.MAH0 **60** 29 112 \$440 A121.BLKC A121.WLNT A121.GREY A921.MAHO 30 **66** 29 126 4.27 1 A921.BLKC A921.WLNT A921.GREY A521.MAH0 30 **71** 29 130 4.41 1 A521.BLKC A521.WLNT A521.GREY **A821.MAHO 36 71** 29 150 A821.BLKC A821.WLNT A821.GREY **DESK** Product Code Bowfront Shell D W H Weight lbs. Cubic ft. Cartons List Price **A822.MAHO** 35½/41 71 29 180 6.14 1 A822.BLKC A822.WLNT A822.GREY **RECEPTION** W H Weight lbs. Cubic ft. Cartons List Price Desk Shell Product Code **A126.MAHO** 36 71 42 201 6.70 1 \$800 A126.BLKC A126.WLNT

A126.GREY

Product Code D W H Weight lbs. Cubic ft. Cartons List Price A127 15 71 ½ 75 2.40 1 \$400 BRIDGE Component Product Code D W H Weight lbs. Cubic ft. Cartons List Price

Component	Product Code	D	W	Н	Weight lbs.	Cubic ft.	Cartons	List Price
non-handed left or right	A623.MAHO A623.BLKC A623.WLNT A623.GREY	24	35	29	56	1.80	1	\$232
	A923.MAHO A923.BLKC A923.WLNT A923.GREY	24	42	29	67	2.08	1	\$252
	A823.MAHO A823.BLKC A823.WLNT A823.GREY	24	48	29	75	2.35	1	\$288

45

RETURN

Product Code W H Weight lbs. Cubic ft. Cartons List Price Shell A224.MAH0 **42** 29 78 \$304 A224.BLKC A224.WLNT A224.GREY A304.MAHO **30** 29 58 2.04 1 \$256 A304.BLKC A304.WLNT A304.GREY A324.MAHO **35** 29 70 2.46 1 \$288 A324.BLKC A324.WLNT A324.GREY A924.MAH0 **42** 29 82 A924.BLKC A924.WLNT A924.GREY A824.MAH0 **48** 29 104 3.22 \$360 A824.BLKC A824.WLNT A824.GREY

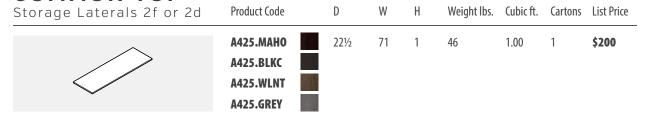
RETURN

44


Weight lbs. Cubic ft. Cartons List Price Product Code Reception Shell A124.MAH0 42 42 103 3.30 1 \$384 A124.BLKC A124.WLNT

A124.GREY

COMMON TOP




CREDENZA



STOPAGE 2h1f

Ped Assembled	Product Code	D	W	Н	Weight lbs.	Cubic ft.	Cartons	List Price
	A831.MAH0	22	15½	28	86	7.63	1	\$576
	A831.BLKC							
	A831.WLNT							
	AR31 GREV							

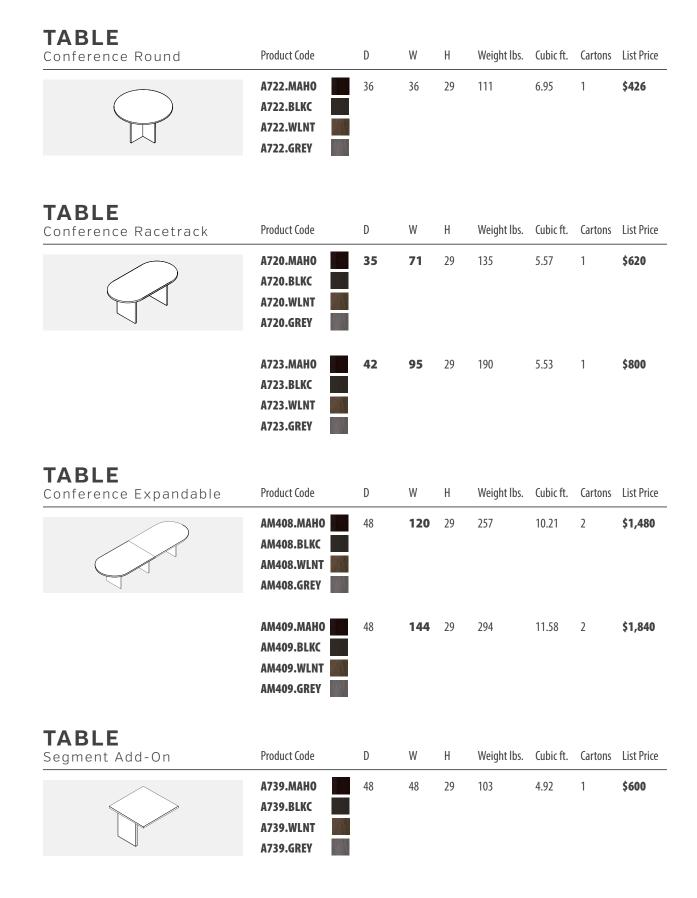
STORAGE 2f



STORAGE 1b1f Suspended Ped Product Code W H Weight lbs. Cubic ft. Cartons List Price A838.MAH0 15½ 20 62 \$416 A838.BLKC A838.WLNT A838.GREY A839.MAH0 15½ 20 56 4.93 1 \$392 A839.BLKC for 20D A839.WLNT Return A839.GREY STORAGE CAB Weight lbs. Cubic ft. Cartons List Price 2 Door Product Code A540.MAH0 35½ 29 16.83 1 \$496 A540.BLKC top can A540.WLNT be removed A540.GREY STORAGE LAT Product Code Weight lbs. Cubic ft. Cartons List Price 2 File A827.MAH0 221/2 35½ 29 148 16.83 1 \$960 A827.BLKC top can A827.WLNT be removed A827.GREY **STORAGE** Hutch Shell Product Code Weight lbs. Cubic ft. Cartons List Price A426.MAH0 71 36 123 5.30 1 \$464 A426.BLKC A426.WLNT A426.GREY

DOOR SET Product Code W H Weight lbs. Cubic ft. Cartons List Price 72W Laminate A427.MAH0 69¼ 15 22 1.24 \$160 A427.BLKC for use with A427.WLNT Hutch A426 A427.GREY **DOOR SET** 72W Aluminum W/Frame Product Code Weight lbs. Cubic ft. Cartons List Price A439 69¼ 15 21 1.24 1 \$416 for use with Hutch A426 **STORAGE** Hutch Open Product Code Weight lbs. Cubic ft. Cartons List Price A328.MAH0 35½ 36 95 3.39 \$336 A328.BLKC A328.WLNT A328.GREY **STORAGE** Bookcase 4 Shelf Product Code Weight lbs. Cubic ft. Cartons List Price A829.MAH0 35½ 65 172 5.79 \$576 A829.BLKC A829.WLNT A829.GREY

48

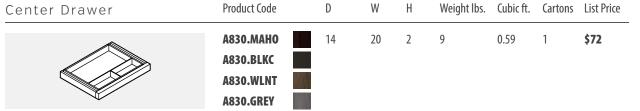


ACCESSORY

Product Code D W H Weight lbs. Cubic ft. Cartons List Price

A201.LIGHT 1½ 68 18 10 1.05 1 \$200

ACCESSORY



AMBER COLLECTION

Specifications

THERMALLY FUSED LAMINATE (TFL)

CHERRY MAN products are manufactured with premium grade materials. The Amber Collection is offered in four wood-grain finishes:

MAHO Sienna Mahogany
BLKC Black Cherry
WLNT Park Walnut
GREY Valley Grey

SAMPLES

CHERRY MAN color samples are available from our customer service team, email csr@cherrymanindustries

CONSTRUCTION. TOPS AND SUPPORT PANELS

Tops are 1" thick and feature a reeded edge on all four sides. Both tops and panels use a 3 ply balanced construction. All support panels include adjustable levelers.

CONSTRUCTION. CASES

All cases are constructed utilizing 3 ply balanced panels. Adjustable levelers are provided in all cases.

CONSTRUCTION. DRAWERS

Drawers are constructed utilizing 3 ply balanced panels.

LOCKS

All pedestals and laterals with drawers include a front mounted lock. All units are keyed alike. Requests for different keying can be accommodated for an up-charge.

- Black Cherry, Park Walnut, and Sienna Mahogany have black locks.
- Valley Grey has satin grey locks.

PULLS

Pulls are standard for all pedestals and laterals.

- Black Cherry, Park Walnut, and Valley Grey are available with satin grey aluminum pulls.
- Sienna Mahogany comes with black aluminum pulls.



U-DESK RECTANGULAR STORAGE PED VALLEY GREY



AM-421N.WLNT U-DESK RECTANGULAR STORAGE PED PARKER WALNUT



AM-421N.MAHO U-DESK RECTANGULAR STORAGE PED SIENNA MAHOGANY



AM-421N.BLKC U-DESK RECTANGULAR STORAGE PED BLACK CHERRY

AMBER COLLECTION

Specifications

GROMMETS

Grommets for cables are provided in all work surfaces and hutches.

- Black Cherry, Park Walnut, and Sienna Mahogany have black grommets.
- Valley Grey has satin grey grommets.

PRODUCT ASSEMBLY.

Most CHERRY MAN product is shipped in a Ready to Assemble state.

• The following items are Ready to Assemble with the aid of cam lock connectors and pre-drilled holes:

desks
returns / bridges
bridge credenzas / knee-space credenzas
conference tables
bookcases
hutch storage
cabinet storage

• The following items are Pre Assembled requiring placement only:

pedestal storage lateral storage

door storage

PRODUCT ORDERING

The Amber Collection is divided into a Typicals, followed by a Components section in this Specification Guide. For ease of ordering with one product number, the Typicals section lists complete units and configurations and includes:

desks with pedestals full credenzas / knee-space credenzas

L desks

U desks with hutch storage

reception desks

conference tables

The Components section enables the ordering of individual items where alternate storage choices and/or alternate sizes of units are required. This section includes:

desk shells
return shells
bridges
credenza shells
pedestal storage
lateral storage
hutch storage
bookcases
conference tables

accessories




AM-405N.GREY U-DESK CONFIGURATION VALLEY GREY



AM-405N.WLNT U-DESK CONFIGURATION PARKER WALNUT



AM-405N.MAHO U-DESK CONFIGURATION SIENNA MAHOGANY



AM-405N.BLKC U-DESK CONFIGURATION BLACK CHERRY

COLLECTIONS Our Cherry Man task chairs are fully equipped to meet today's functional requirements. The collections are uniquely scaled to fit any environment without compromising comfort. 52



CHERRY MAN SEATING





/ 01 - JEPPE / GRAY

SEAT IS GRAY FABRIC: F03-808 SEAT & BACK / 50,000 DBL. RUBS SEAT & BACK / 100% POLYESTER

/ 02 – JEPPE / BLACK

SEAT IS BLACK FABRIC: F03-807 SEAT & BACK / 50,000 DBL. RUBS SEAT & BACK / 100% POLYESTER

/ 03 - EON SERIES / MESH GRAY

SEAT IS BARBADINE FABRIC COAL MESH BACK 102G GRAY SEAT & MESH / 100,000 DBL. RUBS SEAT & MESH / 100% POLYESTER

/ 04 - EON SERIES / MESH BLACK

SEAT IS BARBADINE FABRIC BLACK MESH BACK 102B BLACK SEAT & MESH / 100,000 DBL. RUBS SEAT & MESH / 100% POLYESTER

/ 05 - OROBLANCO / MESH GRAY

SEAT IS BARBADINE FABRIC COAL SEAT & MESH / 100,000 DBL. RUBS SEAT & MESH / 100% POLYESTER

/ 06 - OROBLANCO / MESH BLACK

SEAT IS BARBADINE FABRIC BLACK SEAT & MESH / 100,000 DBL. RUBS SEAT & MESH / 100% POLYESTER

TO REQUEST A SWATCH EMAIL

csr@@cherrymanindustries.com or CALL US AT 219.248.7703

JEPPE Task Chair

New for 2024, Our Jeppe Chair is manufactured with great design at an affordable price. Do your work comfortably and maintain your posture with JEPPE. Upholstered with a breathable fabric and featuring two locking positions, this chair is perfect for all home or office settings.

FRAME: Black frame with matching black upholstered seat and back, also available in gray fabric seat and back.

BASE: 5-star nylon base with PU casters.

MECHANISM: Weight synchro mechanism with 2 locking position and 18-degree tilt. Pneumatic seat height adjustment.

ARMS: 3D adjustable arms with PU pads.

SEAT: 3" thick polyurethane contoured seat.

FABRIC SEAT AND BACK: 50,000 double rubs.

WEIGHT CAPACITY: 300 lbs.

SHIPPING WEIGHT: 37 lbs,

WARRANTY: 5-year

PRODUCT DIMENSIONS:

Overall: W25" x D24" x H391/4"-423/4" Height: 39½" to 42½" Seat Width: W191/4" Seat Depth: 17" Seat Height: 173/4"-21" Arm Height: 23.8" to 27" Depth/Length: 24"

Width: 25"







Product Code		D	W	Н	Weight lbs.	Cartons	List Price
10632-BLK	Overall	24"	25"	391/4"-423/4"	31.31	1	\$688
10632-GRY	Overall	24"	25"	391/4"-423/4"	31.31	1	\$688

EON

Mesh Back Task Chair

A budget-friendly mesh back task chair with top-tier ergonomic features, the Eon from Cherry Man is the perfect choice. This best-selling swivel chair offers a 3" contoured seat, polished aluminum 5-star base, advanced synchro-tilt mechanism with a 2" seat slider, and multi-functional arms for ideal maximum comfort.

FRAME: Available in black frame with matching black upholstered seat, black mesh back and black arm pads, or white frame with gray upholstered seat, gray mesh back and gray arm pads.

BASE: Polished aluminum 5-star base.

MECHANISM: Advanced Synchro-Tilt with 3 locking position & tension crank. Seat slider adjustment and pneumatic seat height adjustment.

ARMS: Height adjustable (3½"), arm pad sliders (1½") and arm pad pivot. Lock kit is included for slide and pivot.

SEAT: 3" thick polyurethane contoured seat in fabric.

FABRIC SEAT AND BACK MESH: 100,000 double rubs.

WEIGHT CAPACITY: 300 lbs.

SHIPPING WEIGHT: 50 lbs.

SHIPPING VOLUME: 5.22 cubic ft.

WARRANTY: Limited Lifetime.

PRODUCT DIMENSIONS:

Overall: W28" x D23¼"-25¼" x H38¼"-43"

Width at Arms: 28" Between Arms: 20.5" Height: 38¼" to 43"

Seat Width: 20"

Seat Height: 17¼"-22" Seat Depth: 18½" to 20½"

Seat To Top of Back: 22¾"





		Product Code		D	W	Н	Weight lbs.	Cartons	List Price
		415B	Overall	231⁄4-251⁄4"	28"	381⁄4-43"	44	1	\$920
1	1	415W	Overall	231⁄4-251⁄4"	28"	38¼-43"	44	1	\$920

EON

Guest Chair / Set of Two

The Cherry Man Eon Collection introduces guest chairs tailored for professional settings, boasting a remarkable fusion of functionality, appeal, and value. These high-quality chairs are designed to elevate any environment with their sophisticated blend of style and practicality.

FRAME: Available with matching black upholstered seat, black mesh back and black arm caps, or with grey upholstered seat, grey mesh back and white arm caps.

ARMS: Fixed arms

SEAT: 2" thick polyurethane contoured seat in fabric.

FABRIC SEAT AND BACK MESH: 100,000 double rubs.

WEIGHT CAPACITY: 300 lbs.

SHIPPING WEIGHT: 48 lbs. [Set of Two]

SHIPPING VOLUME: 6.6 cubic ft. [Set of Two]

WARRANTY: Limited Lifetime.

PRODUCT DIMENSIONS:

Overall: W22" x D23¼" x H34¼"

Width at Arms: 22" Between Arms: 18"

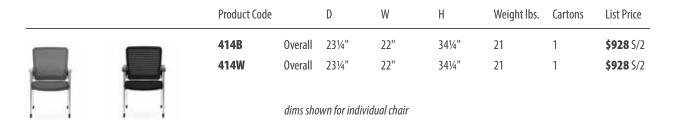
Height: 34¾" Seat Width: 18"

Seat Height: 17"

Seat Depth: 18"

Arm Rest Height: 26".





OROBLANCO

Mesh Back Task Chair

The Oroblanco task chair by Cherry Man boasts an eye-catching mesh back design complemented by adjustable arms and a sturdy 5-star base. Backed by a limited lifetime warranty, Oroblanco office chairs guarantee unparalleled quality and enduring performance, making them an exceptional choice. Oroblanco stands out as a premium task chair that combines cutting-edge design with affordability.

FRAME: Available in black frame with matching black upholstered seat, black mesh back and black arm pads, or white frame with gray upholstered seat, gray mesh back and gray arm pads.

BASE: Polished Aluminum 5-star base.

MECHANISM: Advanced Synchro-Tilt with seat slider adjustment (2") and pneumatic seat height adjustment (4"). 4 position tilt, one lock position, three float positions & tension crank.

ARMS: Height adjustable [3½"], arm pad sliders [1½"] and arm pad pivot. Lock kit is included for slide and pivot.

SEAT: 2" thick polyurethane contoured seat in fabric.

FABRIC SEAT AND BACK MESH: 100,000 double rubs.

WEIGHT CAPACITY: 300 lbs.

SHIPPING WEIGHT: 45 lbs.

SHIPPING VOLUME: 5.22 cubic ft.

WARRANTY: Limited Lifetime.

PRODUCT DIMENSIONS:

Seat Depth: 17-19"

Overall: W27¾" x D21¼" x H39"-43" Width at Arms: 27¾" Between Arms: 21" Seat Width: 19½" Seat Height: 17¼"-21¼"





	Product Code		D	W	Н	Weight lbs.	Cartons	List Price
	402B	Overall	17-19"	19 ½	17¼"-21¼"	37	1	\$1,064
*	402W	Overall	17-19"	19 ½	17¼"-21¼"	37	1	\$1,064

OROBLANCO

Guest Chair / Set of Two

The Oroblanco Collection features guest chairs designed specifically for professional interiors, combining superior quality with an exceptional balance of functionality, appeal, and value. These chairs are meticulously crafted to elevate any workspace, ensuring both comfort and style for discerning users.

FRAME: Available with matching black upholstered seat, black mesh back and black arm caps, or with grey upholstered seat, grey mesh back and white arm caps.

ARMS: Fixed arms.

SEAT: 2" thick polyurethane contoured seat in fabric.

FABRIC SEAT AND BACK MESH: 100,000 double rubs.

WEIGHT CAPACITY: 300 lbs.

SHIPPING WEIGHT: 47 lbs. (Set of Two)

SHIPPING VOLUME: 6.6 cubic ft. [Set of Two]

WARRANTY: Limited Lifetime.

PRODUCT DIMENSIONS:

Overall: W21¾" x D23¼" x H34¼" Width at Arms: 17" Between Arms: 18 ½" Seat Height: 17¼" Seat Depth: 17¾ Arm Rest Height: 22"







Product Code		D	W	Н	Weight lbs.	Cartons	List Price
403B	Overall	231⁄4	21¾	341⁄4	21	1	\$1,056 S/2
403W	Overall	231/4	21¾	341/4	21	1	\$1,056 S/2

dims shown for individual chair



Limited Lifetime

WARRANTY

Our Contract-Grade collections seamlessly marry modern sophistication with the robust strength and durability required for the demands of Contract and Hospitality environments.

Each Contract-Grade item is backed by a *Limited Lifetime Warranty*, ensuring long-lasting quality and peace of mind.







End to End

DESIGN LIVE

We've partnered with 2020 Cap Complete because they empower designers to customize products and envision spaces with ease. Their comprehensive software solutions allow professional designers to use our Cherry Man products in their projects.

The 2020 Visual Impression feature in the Cap Office Design Software will allow you to present your designs in 3D making for a smoother project flow.

WWW.2020SPACES.COM

CHERRY MAN

Terms & Conditions

IN-STOCK PROGRAM AVAILABILITY & LEAD TIME

Products in the In-Stock Program typically ship within 5 business days. Occasionally, high demand may deplete stock, transit time usually ranges from 5 to 7 business days.

ORDER ACKNOWLEDGMENT

Cherry Man sends acknowledgments on all orders. The Order Acknowledgment serves as the final agreement between the Company and the customer, superseding all previous communications regarding that order.

BACK ORDERS

In the event an item is not available, you can choose from the following options:

- OPTION 1: Hold order until back order is available.
- OPTION 2: Partial ship available products and ship back order items when product becomes available. Minimum freight charges apply for both the initial partial shipment and subsequent back order shipments.

ZONE PRICING

Standard program pricing is based on the ship to location, designated as below.

ZONE ONE: Southern California & Georgia

• Minimum \$750 Net or \$75 shipping charge.

ZONE TWO: California, Nevada, Arizona, Florida, South Carolina, North Carolina, Tennessee, Alabama, Mississippi and Louisiana

- Minimum \$1,250 Net or \$125 shipping charge.
- ZONE THREE: The Balance of the continental United States not listed in zones one and two.
- Minimum \$1,750 Net or \$175 shipping charge.

ACCESSORIAL CHARGES

Will be applied to the below shipments, rates are subject to change without notice.

- Liftgate \$75 net
- Inside delivery \$75 net
- Residential, Non-commercial, Limited access \$175 net
- Call before \$10 net

CANCELLATION AND ORDER CHANGES

Cancellations or revisions will not be accepted once the order is confirmed.

RETURNS

Returns will not be accepted once the order has been shipped.

FREIGHT DAMAGE & REFUSALS | SHORTAGES

Customer must note any freight damages or shortages on the Delivery Receipt. Claims must be filed through our website http://www.cherrymanindustries.com/claims/ or by emailing csr@cherrymanindustries.com

. FREIGHT DAMAGE

File with photos of damaged cartons within 15 days of receipt of goods.

2. CONCEALED DAMAGE & MANUFACTURING DEFECT

File within 30 calendar days of receipt of goods. Customer must attach photos of each product item and corresponding carton.

3. CONTAINER PURCHASE

62

File within 30 days of receipt of goods. The claim may not be approved if the product is moved from the original 'ship to' location.

LIMITED LIFETIME WARRANTY

We warrant to the original purchaser that products are free from defects in design, material and workmanship under normal commercial use and care. The warranty covers single shift (standard 8 hours per day, 5 days a week) for individuals under 300 lbs. All products are covered by the Limited Lifetime Warranty with the exception of the items below:

10 YEAR WARRANTY

Amber Collection

5 YEAR WARRANTY

Seating

WARRANTY EXCLUSIONS

 Abuse, misuse, modifications, extreme conditions, improper installation or storage, floor samples, rental use, unauthorized dealer sales, cleaning chemical damage, and dye transfer from clothing are not covered.

WARRANTY REQUESTS

All warranty requests must be made through dealers where the product was purchased.

DISCLAIMER

Prices shown are list prices. We reserve the right to correct any typographical errors and make product changes without prior notice. Measurements listed in price book are rounded off

GROMMETS

Grommets for cables are provided in all work surfaces and hutches.

Black Cherry, Park Walnut, and Sienna Mahogany have black grommets.

Valley Grey has satin grey grommets.

PRODUCT ASSEMBLY AMBER COLLECTIONS

 $Most\ product\ are\ shipped\ in\ a\ Ready\ to\ Assemble\ state.$

ORDERING

- Reach out to your Sales Representative to open an account. Terms are available upon credit application approval.
- Orders must include all necessary details, including requested ship dates. Standard shipping times are within 5 business days.
- Orders requiring shipment more than 14 days after order confirmation must be fully prepaid and shipped within 30 days of payment confirmation.
- $\bullet \, A \, storage \, fee \, will \, be \, applied \, after \, 30 \, days \, of \, order \, confirmation, \, but \, not \, shipped.$

STORAGE FE

• Orders will be held free of charge for a maximum of 30 days from the date that the orders are complete and available to ship. If a hold order is requested by the customer, payment will be required in full and the order may not be cancelled, modified, or refunded. In addition, a storage fee will be applied after 30 days of order confirmation.



principle in our business.

OUR TEAM

At Cherry Man, our team is dedicated to supporting all our clients with their design and buying needs for office furniture, ensuring a seamless experience from selecting a desk to finding the perfect task chair.

We pride ourselves on offering expert guidance and personalized solutions to create functional and stylish office environments.



SANDRA MONTELONGO

smontelongo @cherrymanindustries.com



CUSTOMER SERVICE REPRESENTATIVE CUSTOMER SERVICE REPRESENTATIVE EAST COAST WEST COAST

sybanez @cherrymanindustries.com



ELIZABETH RAMIREZ ACCOUNTS RECEIVABLE

@cherrymanindustries.com



TINA SIBBLE ACCOUNTING MANAGER @cherrymanindustries.com



SOUTHEAST FULFILLMENT CENTER

2000 BUFORD MILL DRIVE, BUILDING 200 BUFORD, GA 30519

BUSINESS HOURS: 8:30AM-4:00PM (EASTERN STANDARD TIME)

MAIN LINE: 219.248.7703

CONTACT: csr@cherrymanindustries.com

WWW.CHERRYMANINDUSTRIES.COM

WWW.CHERRYMANINDUSTRIES.COM





JEPPE TASK